RELEASED FOR PRODUCTION

APR 13 2004

| REVISIONS | | | | |
|---|---|---|---|---|
| REV | CHANGE | ECO | DATE | APRVD |

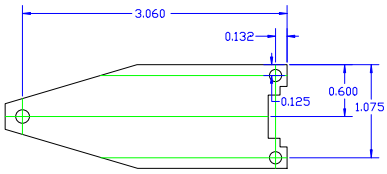


02 PVM 10 BARE PCB
DRILL LAYOUT
MAT'L: PCB BOARD
QTY :1 REQD.

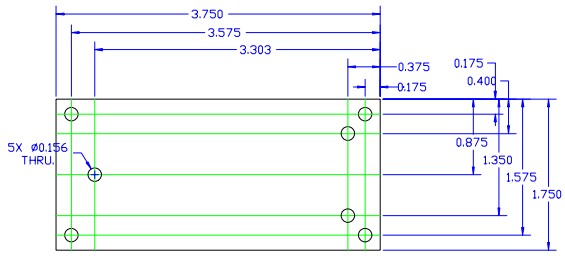





01 BASE BOARD

MAT'L: 0.060" THICK G10
QTY :1 REQD.

TOLERANCES UNLESS
OTHERWISE SPECIFIED
XXX = ±.007
XX = ±.015
X = ±.03
BREAK ALL SHARP
EDGES .010/.030
FINISH: 64 RMS

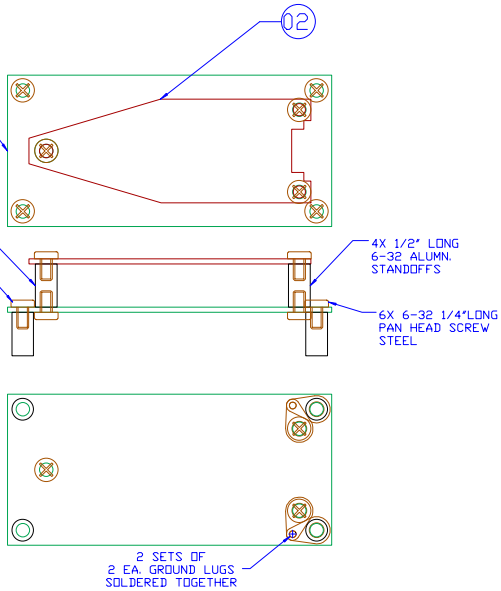


03 PVM-10-B BASE
ASSEMBLY
MAT'L:
QTY :1 REQD.

| ITEM | PART NO. | DESCRIPTION | QTY |
|---|---|---|---|
| | | BILL OF MATERIAL | |

FILE NO. 4017070A
PROJECT NO. 17
UNLESS OTHERWISE SPECIFIED: ALL DIMENSIONS ARE IN INCHES AND THE FOLLOWING TOLERANCES ARE HELD:
PLACES IN DIMENSION .X ±.1 .XX ±.01 .XXX ±.005
DIMENSIONS ±.25 ±.127 ±.0508
ANGLES ±2°
DRAWN BY: TWL
APP'L BY:
DRAWING SCALE: N/A

THIS DRAWING CONTAINS INFORMATION WHICH IS PROPRIETARY TO NORTH STAR RESEARCH. NO REPRODUCTION OR PUBLICATION OF THIS DRAWING, IN WHOLE OR IN PART, SHALL BE MADE WITHOUT WRITTEN AUTHORIZATION FROM NORTH STAR RESEARCH.

THIRD ANGLE PROJECTION
DATE: 04/13/04
SHEET SHT 1 OF 1

NORTH STAR RESEARCH CORPORATION

TITLE PVM-10-B BASE

SIZE D DWG NO. 4017070A